Diel activity patterns of juvenile Atlantic salmon in rivers with summer water temperature near the temperature-dependent suppression of diurnal activity

P. JOHNSTON*[†], N. E. BERGERON^{*} AND J. J. DODSON[‡]

*INRS-Eau, Terre et Environnement, 880 ch. Sainte-Foy, bur. 840, C.P. 7500, Québec, QC, GIV 4C7, Canada and ‡Département de biologie, Université Laval, Cité universitaire, Québec, QC, G1K 7P4, Canada

(Received 28 August 2003, Accepted 29 July 2004)

Direct day and night underwater observations of juvenile Atlantic salmon *Salmo salar* during summer and autumn showed a duality in response to temperature between 7 and 11° C for young-of-the-year (YOY) Atlantic salmon. They were predominantly diurnal in early summer and nocturnal in late summer although water temperatures were similar. Post-YOY Atlantic salmon did not show a strong response to temperature as they were mostly nocturnal during the study period. It is suggested that the difference in activity patterns between YOY and post-YOY Atlantic salmon can be explained by size-dependent trade-off between growth and predation risk.

Key words: diel patterns; nocturnal activity; Salmo salar.

INTRODUCTION

Juvenile Atlantic salmon Salmo salar L., as well as other juvenile salmonids, display complex diel activity patterns. Unlike most animals, they cannot be considered as being entirely diurnal, nocturnal or crepuscular. During summer, juvenile Atlantic salmon are active and they feed during the day but also during hours of darkness (Higgins & Talbot, 1985; Fraser *et al.*, 1993; Gries *et al.*, 1997; Valdimarsson *et al.*, 1997; Amundsen *et al.*, 1999, 2000). During autumn and winter, they suppress their daytime activity when water temperature drops below a threshold of 8–12° C. They then conceal themselves within streambed interstices during the day (Rimmer *et al.*, 1983; Cunjak, 1988; Heggenes & Saltveit, 1990) and emerge only at dusk to feed (Fraser *et al.*, 1993, 1995; Valdimarsson & Metcalfe, 1999). Because juvenile Atlantic salmon are visual foragers, such exclusive nocturnal activity is unexpected due to the reduced feeding efficiency at night-time light intensities (Fraser & Metcalfe, 1997; Valdimarsson & Metcalfe, 1998).

[†]Author to whom correspondence should be addressed. Tel.: +14186543170; fax: +14186542615; email: patricia_johnston@inrs-ete.uquebec.ca

It has been suggested that juvenile Atlantic salmon become predominantly nocturnal in order to minimize predation risk (Fraser et al., 1993; Valdimarsson & Metcalfe, 1998). Since position holding performance, and thus escape reaction. drops sharply in cold water (Rimmer et al., 1985), juvenile Atlantic salmon become very vulnerable to predation by warm-blooded predators such as piscivorous birds and mustelids (Contor & Griffith, 1995; Fraser et al., 1995; Valdimarsson & Metcalfe, 1998). Because avian predators are only active by day, it has been proposed that it may be adaptive for fish to hide during the day when predation risk is highest (Fraser *et al.*, 1993). Thus, low feeding efficiency at night is possibly offset by reduced predation risk and by increased food availability (Fraser et al., 1993, 1995; Rader, 1997; Valdimarsson & Metcalfe, 1998). Furthermore, maximum food intake rates decrease at low water temperature due to slower metabolic and digestion rates (Brett & Groves, 1979; Higgins & Talbot, 1985), making a reduction of feeding efficiency less costly in winter (Fraser et al., 1993). An alternative explanation for this nocturnal activity is that juvenile Atlantic salmon may move out of streambed refuges to avoid being trapped by ice, since decreasing water temperature at night often induces very dynamic ice conditions (Heggenes et al., 1993). This explanation, however, cannot account for the adoption of a nocturnal activity pattern in environments where ice rarely forms, such as in U.K. rivers (Metcalfe et al., 1999).

Previous observations of diel activity patterns of juvenile Atlantic salmon in the wild were completed either in glacial rivers at water temperatures $<8\cdot4^{\circ}$ C from spring to autumn (Fraser *et al.*, 1995) or in temperate streams during late summer at temperatures $>13^{\circ}$ C (Gries *et al.*, 1997). Yet, it is not known which activity pattern is adopted by wild juvenile Atlantic salmon when faced with summer water temperature between 8 and 12° C. Such information is important for the understanding of feeding rhythms and growth opportunities of juvenile Atlantic salmon. Thus, the objective of this study was to examine the diel activity patterns of juvenile Atlantic salmon in rivers with summer water temperatures within the $8-12^{\circ}$ C range. It also aimed to assess whether, in such environment, young-of-the-year (YOY, age 0 year juveniles) and post-YOY Atlantic salmon (age 1 year or older juveniles) display similar activity patterns through the growth season and the summer-autumn transition.

MATERIALS AND METHODS

STUDY AREA

The study was conducted on the Petite Cascapédia River ($48^{\circ}12'$ N; $65^{\circ}50'$ W) and on the Bonaventure River ($48^{\circ}02'$ N; $65^{\circ}28'$ W), located on the Gaspé Peninsula, Québec, Canada (Fig. 1). The Petite Cascapédia River drains an area of 1463 km² and has a mean annual discharge of $33 \cdot 2 \text{ m}^3 \text{ s}^{-1}$ [Water survey of Canada (National Water Data Archive, Government of Canada) gauge 010902, 1996–2002]. The river is organized into an east and a west branch merging to form a main stem of 35 km. The Bonaventure River has a catchment area of 2391 km² and a mean annual discharge of $39 \cdot 9 \text{ m}^3 \text{ s}^{-1}$ (Water survey of Canada gauge 010802, 1996–2002). Many tributaries supply the river, among which the West Bonaventure River is the most important one. Water temperature in these two rivers is largely influenced by important groundwater contributions. As a result, summer water temperatures are generally cool, with mean monthly water temperature ranging DIEL ACTIVITY PATTERNS OF JUVENILE SALMON

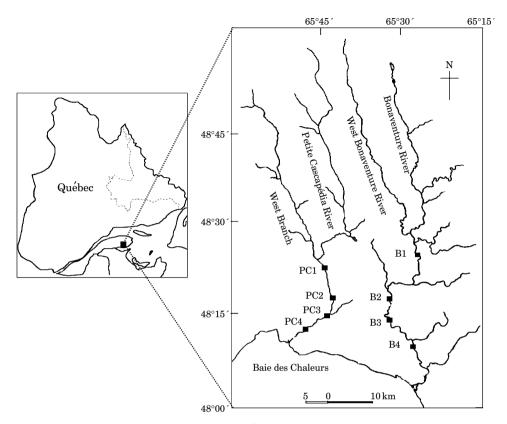


FIG. 1. Location of study sites on the Petite Cascapédia (PC1–PC4) and Bonaventure Rivers (B1–B4), in the province of Québec, Canada.

from 7.6 to 11.0° C from June to September on both rivers, depending on the position within the drainage basin.

Fish species composition is roughly the same for both rivers: Atlantic salmon, brook trout *Salvelinus fontinalis* (Mitchill), blacknose dace *Rhinichtys atratulus* (Hermann), shiners *Notropis* sp., three-spined stickleback *Gasterosteus aculeatus* L., longnose sucker *Catostomus catostomus* (Forster), white sucker *Catostomus commersoni* (Lacépède) and American eel *Anguilla rostrata* (LeSueur). Slimy sculpin *Cottus cognatus* Richardson is very abundant in the Petite Cascapédia River but completely absent in the Bonaventure River. Longnose dace *Rhinichtys cataractae* (Valenciennes) were found only in the Bonaventure. Avian and mammalian predators of juvenile Atlantic salmon present on both rivers are the common merganser *Mergus merganser* L., the belted kingfisher *Ceryle alcyon* L., the great blue heron *Ardea herodias* L., the mink *Mustela vison* L. and the river otter *Lutra canadensis* (Schreber).

SNORKELLING OBSERVATIONS

Direct day and night underwater observations of juvenile Atlantic salmon were used to determine the temporal and spatial variation of activity patterns during summer and autumn 2001. Four study sites were selected on both rivers in order to reflect longitudinal variations of water temperature along the main stem of each river (Fig. 1). Distance between sites was c. 7 and 14 km on the Petite Cascapédia and Bonaventure Rivers respectively. At each site, two survey sections covering an area of 500 m^2 each (width: 5 m, length: 100 m) were chosen along the right (R) and left (L) bank of the channel. The

1307

sections were located along the river margins because previous snorkelling observations on the Petite Cascapédia River showed that $98 \cdot 1\%$ (n = 160) of juvenile Atlantic salmon were found within a distance of 5 m from the banks during the night and that during the day very few fish were seen throughout the channel (N.E. Bergeron, unpubl. data).

Physical characteristics of the sections were determined in September 2000 at discharges similar to those observed during the study period in summer-autumn 2001 $(7-11 \text{ m}^3 \text{ s}^{-1})$ (Water survey of Canada gauge 010802 and 010902, 1996–2002). Water depth, water velocity and substratum size were quantified at 2 m intervals along transects spaced every 10 m. Water velocities were visually assessed by trained operators and classified as being $<10 \text{ cm s}^{-1}$, between 10 and 40 cm s^{-1} or $>40 \text{ cm s}^{-1}$. Size of the median stone (median axis) found in an area of 1 m^2 centred on each measurement location was also estimated by eye according to the technique described by Latulippe et al. (2001). Mean substratum diameter of the sections was generally comprised of the pebble-cobble grain size classes (4.0 to 10.0 cm) except for site B3-L (Fig. 1) where particle size was in the cobble-boulder classes (>12.8 cm) (Table I). Mean water velocity was generally $<40 \text{ cm s}^{-1}$ with the exception of sections PC1-L and PC2-R where it was higher (Table I). Mean water depth varied from 16 to 74 cm and maximum water depth was between 34 and 132 cm. Thermographs continuously monitored water temperatures at the upstream and downstream sites of both rivers during the entire study period. Water temperatures of the other sites (PC2, PC3, B2 and B3) were calculated from significant relationships obtained between temperatures measured with a hand-held thermometer at those sites on several occasions during the study period and temperatures recorded by the closest thermograph. For all sites, water temperature was also measured by hand at each snorkelling survey.

Site and section	Maximum water depth (cm)	Mean water depth (cm)	Mean width (m) ^a	Mean substratum diameter (cm) ^b	Water velocity classes ^c	Distance to river mouth (km)
PC1 R	43	21	34	7.5	1	34
L	83	44		7.5	2-3	
PC2 R	68	42	30	8.0	2-3	25
L	87	43		7.5	2	
PC3 R	42	27	20	9.0	1	18
L	42	26		5.0	1-2	
PC4 R	98	74	20	6.0	2	12.5
L	50	31		$4 \cdot 0$	1	
B1 R	68	30	36	8.0	1	56
L	51	40		10.0	2	
B2 R	63	25	85	6.0	1-2	44
L	40	27		7.0	1	
B3 R	34	16	36	9.0	1	37
L	132	47		>12.8	1	
B4 R	NA	NA	32	8.5	NA	15
L	NA	NA		NA	NA	

 TABLE I. Physical characteristics of the study sites on the Petite Cascapédia and Bonaventure Rivers (see Fig. 1) as measured in September 2000

^aMean wetted width of the river at this site.

^bVisual estimation.

^cVisual estimation of mean water velocity, categorized in three classes: 1) $<10 \text{ cm s}^{-1}$, 2) 10 to 40 cm s^{-1} and 3) $>40 \text{ cm s}^{-1}$.

NA, not available.

Snorkelling surveys were conducted at 3 to 4 week intervals from June to October 2001 (26–29 June, 19–22 July, 27–30 August, 24–27 September and 26–29 October) in order to encompass most of the growth season as well as the summer to autumn transition. At each site, data were collected as paired day-night observations completed within a 12h period. Daytime snorkelling observations were made between 1000 and 1500 hours and night-time observations were made between 2200 and 0300 hours. A diving light was used at night-time. The light beam was directed to the underside of the water surface to reduce displacement of fish (Contor & Griffith, 1995). Two snorkellers performed the observations, with each section of a site being surveyed by the same person throughout the entire study period to reduce observational bias (Hankin & Reeves, 1988). Divers entered the water downstream of their sections and moved upstream to minimize fish disturbance. To avoid counting the same individual twice, snorkellers displaced fish slightly downstream by hand as they continued their upstream survey. Juvenile Atlantic salmon holding position on or above the substratum were enumerated and YOY were distinguished from post-YOY Atlantic salmon based on a visual estimation of their length. Juveniles <65 mm in total length (L_T) were considered as YOY while those $\ge 65 \text{ mm}$ were classified as post-YOY, according to Boudreau & Bourdages (2000) and Bourdages & Boudreau (2001). Underwater visibility was at all times >8 m in both rivers.

DATA ANALYSIS

The extent to which juvenile Atlantic salmon were nocturnal was expressed in terms of a nocturnal index (I_N) , $I_N = 100E_n (E_n + E_d)^{-1}$, where E_n and E_d are the number of fish observed at night and day, respectively (Fraser *et al.*, 1993). An I_N of 100% indicates complete nocturnal behaviour. Separate nocturnal indices were calculated for YOY and post-YOY Atlantic salmon. These indices were calculated at every site for each snorkelling survey. A Wilcoxon matched pairs test was used to test the null hypothesis that the proportion of fish holding position on or above the substratum at night was the same for YOY and post-YOY Atlantic salmon for each monthly sampling survey, with YOY and post-YOY Atlantic salmon of the same site being paired together. Kruskal–Wallis ANOVA by ranks was employed to compare the proportion of fish holding position on or above the substratum at night between months for YOY and post-YOY Atlantic salmon. For this analysis, the nocturnal index of all sites were pooled together for a given month since the overall result was of greater interest than the comparison between sites. Spearman's rank correlation (r_S) was used to test for the presence of a relationship between I_N and water temperature. Statistical analyses were performed using STATISTICA (StatSoft, 1997).

RESULTS

WATER TEMPERATURE

During the sampling period between 26 June and 29 October 2001, mean daily water temperature ranged from 0.5 to 15° C (Fig. 2). The majority of snorkelling surveys were performed at temperatures between 8 and 12° C. Temporal variation of water temperature was comparable on both rivers although the Petite Cascapédia River was generally cooler than the Bonaventure River, especially during summer (Fig. 2).

SNORKELLING COUNTS

During the 105 h of underwater searching of this study, a total of 1393 juvenile Atlantic salmon (934 YOY and 459 post-YOY) were observed during the day while 4967 individuals were observed at night (359 YOY and

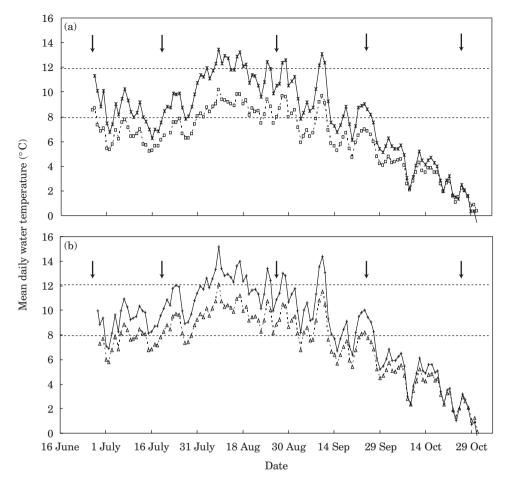


FIG. 2. Mean daily water temperature at the upstream and downstream study sites of both rivers from 26 June to 31 October 2001. (a) Sites PC1 (□) and PC4 (×) of the Petite Cascapédia River and (b) sites B1 (△) and B4 (+) of the Bonaventure River. ↓, snorkelling surveys; ----, the 8 to 12° C interval.

4608 post-YOY). Day and night inspections of the central part of the channel not covered by the surveyed sections confirmed that most of the observed fish in the sites were located in the study sections. On the Petite Cascapédia River, the total number of observations of YOY Atlantic salmon were low (one to 75 individuals per site per survey) and generally decreased throughout the study period [Fig. 3(a)]. On the Bonaventure River, the number of YOY observations was larger (one to 159 individuals per site per survey), and fairly constant throughout summer except for a peak in August [Fig. 3(c)]. Between August and October, snorkelling observations of YOY Atlantic salmon decreased steadily. For post-YOY Atlantic salmon, the total number of observations on the Petite Cascapédia River generally decreased from June to October and varied from zero to 154 individuals per site per survey [Fig. 3(b)]. On the Bonaventure River, the total number of observations was relatively constant during summer despite a large variation around the median

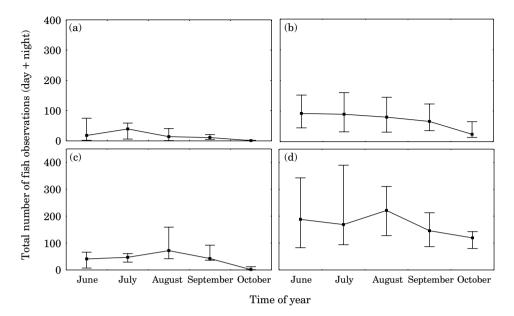


FIG. 3. Total number of fish observations (day + night) (median, minimum and maximum) of (a) young-of-the-year (YOY) and (b) post-YOY Atlantic salmon of the Petite Cascapédia River, (c) YOY and (d) post-YOY Atlantic salmon of the Bonaventure River observed at each snorkelling survey.

value for the months of June and July and a slight peak in August [Fig. 3(d)]. This relative stability was followed by a steady decrease until October. The total number of observations of post-YOY on this river was considerable, from 80 to 284 individuals per site per survey. On both rivers, the total number of observations of YOY and post-YOY Atlantic salmon showed a steady increase in the downstream direction, the maximum number of observations being always at the downstream site and the lowest number being at the upstream site. Furthermore, total numbers of YOY observed were constantly lower than those of post-YOY Atlantic salmon (Fig. 3).

Analysis of $I_{\rm N}$ indicated that YOY Atlantic salmon were predominantly diurnal in early summer and became increasingly nocturnal as summer progressed, while post-YOY Atlantic salmon were almost exclusively nocturnal at all times (Fig. 4). The proportion of post-YOY Atlantic salmon out at night was consistently greater than that of YOY Atlantic salmon for all surveys (Table II). From August to October, the disparity between I_N of YOY and post-YOY Atlantic salmon decreased, as YOY fish switched to nocturnal activity but the difference was still large enough to stay significant (Table II). The transition of YOY Atlantic salmon to nocturnal activity occurred in August and September, as indicated by an increase in the values of the I_N and by an increased variation of the index [Fig. 4(a), (c)]. The effect of months in the proportion of YOY holding position on or above the substratum at night was significant (Kruskal-Wallis test, d.f. = 4, n = 40, P < 0.01), indicating that the change in the activity pattern was significant. The I_N of post-YOY Atlantic salmon was always between 71.4 and 100%, showing that age-1 year and older juveniles were almost exclusively nocturnal throughout the study period. On the Petite

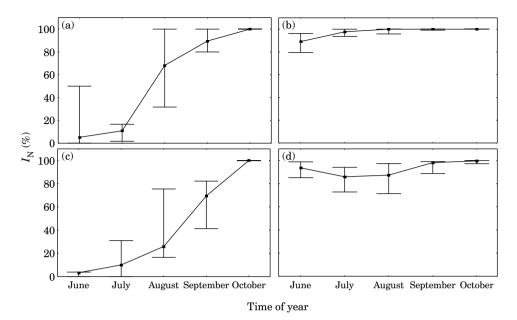


FIG. 4. Nocturnal index $(I_N; \text{median}, \text{minimum} \text{ and maximum})$ of (a) young-of-the-year (YOY) and (b) post-YOY Atlantic salmon of the Petite Cascapédia River, (c) YOY and (d) post-YOY Atlantic salmon of the Bonaventure River for each snorkelling survey $(I_N = 100\% \text{ indicates nocturnal behaviour})$.

Cascapédia River, post-YOY Atlantic salmon were slightly less nocturnal in June than in any other month [Fig. 4(b)] while on the Bonaventure River, they were generally less nocturnal in July and August [Fig. 4(d)]. With both rivers taken together, the I_N of post-YOY Atlantic salmon increased significantly throughout the study period (Kruskal–Wallis test, d.f. = 4, n = 40, P < 0.01).

For YOY Atlantic salmon, the switch from diurnal to nocturnal activity occurred at temperatures ranging from 7 to 11° C [Fig. 5(a)]. They were completely nocturnal at $<7^{\circ}$ C while they were predominantly diurnal at $>11^{\circ}$ C. In the 7 to 11° C temperature range, a duality in the response to temperature was observed. For similar temperatures, YOY Atlantic salmon were almost exclusively diurnal in

TABLE II. Wilcoxon matched pairs test results for testing the difference in the proportion of fish holding position above the substratum at night (expressed with the nocturnal index, I_N) for young-of-the-year (YOY) and post-YOY Atlantic salmon for each monthly sampling survey

	Median $I_{\rm N}$		Medi			
Survey	YOY	Range	Post-YOY	Range	n	Р
June	3.2	0.0-20.0	91.8	79.6–98.7	8	0.01
July	9.9	0.0-31.0	93.9	72.8-100.0	8	0.01
August	34.0	16.5-100.0	96.6	71.4-100.0	8	0.03
September	81.1	41.3-100.0	99.1	88.8-100.0	8	0.02
October	100.0	100.0	100.0	97.2-100.0	8	-

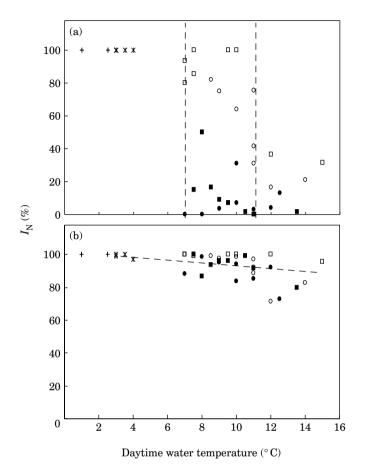


FIG. 5. The relationship between daytime water temperature and the nocturnal index of (a) young-of-the-year (YOY) and (b) post-YOY juvenile Atlantic salmon. n = 40 (two rivers, each with four sites surveyed five times) for both YOY and post-YOY. [Petite Cascapédia: early summer (June to July) (■), late summer (August to September) (□) and autumn (October) (+) and Bonaventure: early summer (June to July) (●), late summer (August to September) (○) and autumn (October) (×)]. The broken vertical lines in (a) indicate the 7 to 11° C interval and the broken line in (b) indicate the relationship between the nocturnal index and daytime water temperature (y = -1.1658x + 104.21).

early summer (June and July) while they became predominantly nocturnal in late summer (August and September) [Fig. 5(a)]. Post-YOY Atlantic salmon did not show a strong response to the range of water temperatures documented in this study [Fig. 5(b)]. Even though post-YOY Atlantic salmon were predominantly nocturnal, Spearman's rank correlation between the nocturnal index and water temperature was significant both for daytime ($r_s = -0.58$, n = 40, P < 0.01) and night-time water temperature ($r_s = -0.49$, n = 40, P < 0.01).

DISCUSSION

For YOY Atlantic salmon, a duality in response to water temperature was observed between 7 and 11°C, where they were predominantly diurnal in early

summer and nocturnal in late summer. Below this temperature range, they were exclusively nocturnal while above this range they were mostly diurnal. In contrast, post-YOY fish were predominantly nocturnal during the entire summer and autumn period on both rivers. The observed disparity in diel activity patterns displayed by YOY and post-YOY Atlantic salmon can be viewed in terms of a trade-off between growth and predation risk. Since the scope for growth declines with increasing body size (Brett & Groves, 1979) and predation risk may be higher for larger individuals (Cerri, 1983), nocturnal feeding activity may offer an optimal trade-off for larger fish. Conversely, diurnal feeding activity may be more profitable for smaller individuals with higher metabolic rates and lower predation risk. The asset protection principle (Clark, 1994) predicts that there should be a threshold size below which small individuals should adopt a riskier diurnal strategy in order to increase their 'asset' (*i.e.* body mass) whereas individuals larger than the threshold size should adopt a nocturnal strategy to protect their accumulated 'asset' and, hence, future fitness. The results of this study agree with this principle in two ways. Firstly, for similar water temperature, YOY Atlantic salmon were diurnal in early summer while they had a small body size and they gradually switched to nocturnal activity while their body size became larger. Secondly, post-YOY Atlantic salmon (having a relatively large body size) were nocturnal at all times, suggesting that they adopted a nocturnal strategy allowing the protection of their accumulated asset. These results and their interpretation are consistent with a growing body of evidence that post-YOY Atlantic salmon display nocturnal activity under a wide range of conditions and that they are almost always nocturnal (Fraser et al., 1995; Gries et al., 1997; Amundsen et al., 1999, 2000). Since the size of the fish seen during snorkelling observations was not measured, the results provide only an indirect support to Clark's (1994) principle.

Feeding motivation and seasonal fluctuations in nutritional state of fish may also have affected the observed diel activity patterns. In fact, feeding motivation of YOY Atlantic salmon has been shown to decline steadily from July to September regardless of temperature, food supply and competition (Metcalfe et al., 1986; Metcalfe & Thorpe, 1992). The YOY Atlantic salmon might minimize the costs of obtaining a maintenance ration in late summer, whereas earlier in the summer their strategy may have been one of maximizing the net intake rate. For post-YOY Atlantic salmon, seasonal fluctuations in nutritional state of the fish might account for the fluctuations in the nocturnal index that were observed in June on both rivers and in July to August on the Bonaventure River. In early summer, fish can become hyperphagic when water temperature rises in order to restore fat lost during the winter (Higgins & Talbot, 1985; Cunjak, 1988; Bull et al., 1996; Simpson et al., 1996). In fact, post-YOY Atlantic salmon of both rivers may maximize feeding in June and then, while they adopted a safer feeding strategy by becoming more nocturnal on the Petite Cascapédia River, they may have adopted a different strategy on the Bonaventure River due to higher water temperatures and thus, metabolic rates.

Another interesting result is that a steady decrease in the number of observations was noticed for both YOY and post-YOY Atlantic salmon from August to October. This general decrease in snorkelling observations may indicate that some fish were sheltering during both night and day, although emigration or mortality may also partially account for the decline of fish numbers. Riehle & Griffith (1993) also monitored a similar decline in daytime and night-time relative densities for juvenile rainbow trout *Oncorhynchus mykiss* (Walbaum) at decreasing temperatures in autumn and early winter. In the present study, it was also noticed that the number of observations of both YOY and post-YOY Atlantic salmon generally increased in the downstream direction. This could be related to the gradually increasing water temperature from upstream to downstream sites. In these rivers where water temperature is rarely >12° C, the downstream sites with higher water temperatures may offer better conditions for growth and survival of juvenile Atlantic salmon.

In this study, the total numbers of observations of YOY Atlantic salmon were constantly lower than those of post-YOY fish, which may reflect the lower accuracy of underwater counts for YOY Atlantic salmon. In fact, YOY fish generally tended to select stations in shallow water where snorkellers had difficulty in accessing. This could lead to a constant underestimation of fish numbers (Cunjak et al., 1988; Hillman et al., 1992). Moreover, YOY Atlantic salmon are harder to locate than post-YOY due to their small size, especially in coarse substratum habitats (Cunjak et al., 1988). It is difficult to assess to what extent the number of YOY Atlantic salmon were underestimated by snorkelling counts because most of the other usable census techniques (i.e. electrofishing, seining and toxicants) allow the estimation of a 'total' number of fish (sheltering + active fish) and not an estimation of the number of fish holding position in the water column. Thus, the results obtained by the snorkelling method cannot be compared with those obtained by a different method. Another explanation for the low numbers of YOY Atlantic salmon observed could be that a larger proportion of them were constantly sheltering compared to post-YOY fish, as observed previously by Gries & Juanes (1998). This hypothesis, however, cannot be confirmed, since substratum stones were not overturned to search for sheltering fish.

The traditional understanding of temperature-dependent 'summer' and 'winter' activity patterns may not apply in the wild where fishes must make a tradeoff according to the relative importance of feeding, growth and predation on survival. For YOY Atlantic salmon, growth appeared to be a major concern in early summer when they adopted a diurnal activity pattern, while in late summer, they seemed to minimize predation risk by becoming almost exclusively nocturnal. This trade-off was quite different for post-YOY Atlantic salmon, since avoiding predation seemed to be of greater importance than growth at all times. While salmonids are known to defend feeding territories during the day in summer (Grant & Kramer, 1990) but not during the night in either winter or summer (Fraser et al., 1993; Heggenes et al., 1993; Gries et al., 1997), further investigation is needed to understand implications of this behaviour on population dynamics. In the two river systems studied here, competition for feeding territories may be a major concern for YOY Atlantic salmon during their first summer, while in winter and for the remainder of their in-stream life, competition for interstitial refuges may control survival and, hence, the carrying capacity of streams (Armstrong & Griffiths, 2001). Thus, carrying capacity of those rivers may be more related to general habitat characteristics and to availability of shelters than to feeding territory size (Gries et al., 1997; Armstrong & Griffiths, 2001; Bradford & Higgins, 2001).

We would like to thank M.A. Pouliot for his indispensable assistance in the field. Thanks to partners: Société de la faune et des Parcs du Québec (New Richmond), Z.E.C. Petite Cascapédia, Association des pêcheurs sportifs de la rivière Bonaventure. Special thanks to M. Dorais (FAPAQ), P. Moreau and G. Bujold (Z.E.C. Petite Cascapédia), R. Cormier, D. Bourdages and É. Boudreau. We would also like to thank N.B. Metcalfe and an anonymous referee for comments on an earlier version of this manuscript. FCAR-Équipe and CIRSA funding to N.E. Bergeron supported this study. A postgraduate scholarship grant by the Fonds de recherche sur la nature et les technologies was provided to P. Johnston. The map for Fig. 1 was kindly provided by D. Bourdages and É. Boudreau (GRSQ). This study is a contribution to the scientific programme of CIRSA (Centre Interuniversitaire de Recherche sur le Saumon Atlantique).

References

- Amundsen, P.-A., Bergersen, R., Huru, H. & Heggberget, T. G. (1999). Diel feeding rhythms and daily food consumption of juvenile Atlantic salmon in the River Alta, northern Norway. *Journal of Fish Biology* 54, 58–71. doi: 10.1006/jfbi.1998.0844
- Amundsen, P.-A., Gabler, H.-M., Herfindal, T. & Riise, L. S. (2000). Feeding chronology of Atlantic salmon parr in subarctic rivers: consistency of nocturnal feeding. *Journal of Fish Biology* 56, 676–686. doi: 10.1006/jfbi.1999.1187
- Armstrong, J. D. & Griffiths, S. W. (2001). Density-dependent refuge use among overwintering wild Atlantic salmon juveniles. *Journal of Fish Biology* 58, 1524–1530. doi: 10.1006/jfbi.2001.1554
- Boudreau, E. & Bourdages, D. (2000). Inventaire ichtyologique par la pêche à l'électricité dans la rivière Petite Cascapédia, été 2000. Projet des 4 rivières, pour l'Association des Pêcheurs Sportifs de la Bonaventure, Québec. Bonaventure: Association des Pêcheurs Sportifs de la Bonaventure.
- Bourdages, D. & Boudreau, É. (2001). Inventaire ichtyologique par la pêche à l'électricité dans la rivière Bonaventure, été 2000. Projet des 4 rivières, pour l'Association des Pêcheurs Sportifs de la Bonaventure, Québec. Bonaventure: Association des Pêcheurs Sportifs de la Bonaventure.
- Bradford, M. J. & Higgins, P. S. (2001). Habitat-, season-, and size-specific variation in diel activity patterns of juvenile chinook salmon (*Oncorhynchus tshawytscha*) and steelhead trout (*Oncorhynchus mykiss*). Canadian Journal of Fisheries and Aquatic Sciences 58, 365–374.
- Brett, J. R. & Groves, T. D. D. (1979). Physiological energetics. In *Fish Physiology*, Vol. 8 (Hoar, W. S., Randall, D. J. & Brett, J. R., eds), pp. 279–352. London: Academic Press.
- Bull, C. D., Metcalfe, N. B. & Mangel, M. (1996). Seasonal matching of foraging to anticipated energy requirements in anorexic juvenile salmon. *Proceedings of the Royal Society of London B* 263, 13–18.
- Cerri, R. D. (1983). The effect of light intensity on predator and prey behaviour in cyprinid fish: factors that influence prey risk. *Animal Behaviour* **31**, 736–742.
- Clark, C. W. (1994). Antipredator behavior and the asset-protection principle. *Behavioral Ecology* **5**, 159–170.
- Contor, C. R. & Griffith, J. S. (1995). Nocturnal emergence of juvenile rainbow trout from winter concealment relative to light intensity. *Hydrobiologia* **299**, 179–183.
- Cunjak, R. A. (1988). Behaviour and microhabitat of young Atlantic salmon (Salmo salar) during winter. Canadian Journal of Fisheries and Aquatic Sciences 45, 2156–2160.
- Cunjak, R. A., Randall, R. G. & Chadwick, E. M. P. (1988). Snorkelling versus electrofishing: a comparison of census techniques in Atlantic salmon rivers. *Canadian Naturalist* 115, 89–93.
- Fraser, N. H. C. & Metcalfe, N. B. (1997). The costs of becoming nocturnal: feeding efficiency in relation to light intensity in juvenile Atlantic salmon. *Functional Ecology* 11, 385–391.

- Fraser, N. H. C., Metcalfe, N. B. & Thorpe, J. E. (1993). Temperature-dependent switch between diurnal and nocturnal foraging in salmon. *Proceedings of the Royal Society of London B* 252, 135–139.
- Fraser, N. H. C., Heggenes, J., Metcalfe, N. B. & Thorpe, J. E. (1995). Low summer temperatures cause juvenile Atlantic salmon to become nocturnal. *Canadian Journal of Zoology* 73, 446–451.
- Grant, J. W. A. & Kramer, D. L. (1990). Territory size as a predictor of the upper limit to population density of juvenile salmonids in streams. *Canadian Journal of Fisheries and Aquatic Sciences* 47, 1724–1737.
- Gries, G. & Juanes, F. (1998). Microhabitat use by juvenile Atlantic salmon (*Salmo salar*) sheltering during the day in summer. *Canadian Journal of Zoology* **76**, 1441–1449.
- Gries, G., Whalen, K. G., Juanes, F. & Parrish, D. L. (1997). Nocturnal activity of juvenile Atlantic salmon (*Salmo salar*) in late summer: evidence of diel activity partitioning. *Canadian Journal of Fisheries and Aquatic Sciences* 54, 1408–1413.
- Hankin, D. G. & Reeves, G. H. (1988). Estimating total fish abundance and total habitat area in small streams based on visual estimation methods. *Canadian Journal of Fisheries and Aquatic Sciences* 45, 834–844.
- Heggenes, J. & Saltveit, S. J. (1990). Seasonal and spatial microhabitat selection and segregation in young Atlantic salmon, *Salmo salar L.*, and brown trout, *Salmo trutta L.*, in a Norwegian river. *Journal of Fish Biology* 36, 707–720.
 Heggenes, J., Krog, O. M. W., Lindås, O. R., Dokk, J. G. & Bremnes, T. (1993).
- Heggenes, J., Krog, O. M. W., Lindås, O. R., Dokk, J. G. & Bremnes, T. (1993). Homeostatic behavioural responses in a changing environment: brown trout (*Salmo trutta*) become nocturnal during winter. *Journal of Animal Ecology* 62, 295–308.
- Higgins, P. J. & Talbot, C. (1985). Growth and feeding in juvenile Atlantic salmon (Salmo salar L.). In Nutrition and Feeding in Fish (Cowey, C. B., Mackie, A. M. & Bell, J. G., eds), pp. 243–263. London: Academic Press.
- Hillman, T. W., Mullan, J. W. & Griffith, J. S. (1992). Accuracy of underwater counts of juvenile chinook salmon, coho salmon, and steelhead. North American Journal of Fisheries Management 12, 598–603.
- Latulippe, C., Lapointe, M. F. & Talbot, T. (2001). Visual characterization technique for gravel-cobble river bed surface sediments; validation and environmental applications. *Earth Surface Processes and Landforms* **26**, 307–318.
- Metcalfe, N. B. & Thorpe, J. E. (1992). Anorexia and defended energy levels in overwintering juvenile salmon. *Journal of Animal Ecology* 61, 175–181.
- Metcalfe, N. B., Huntingford, F. A. & Thorpe, J. E. (1986). Seasonal changes in feeding motivation of juvenile Atlantic salmon (*Salmo salar*). *Canadian Journal of Zoology* 64, 2439–2446.
- Metcalfe, N. B., Fraser, N. H. C. & Burns, M. D. (1999). Food availability and the nocturnal vs. diurnal foraging trade-off in juvenile salmon. *Journal of Animal Ecology* 68, 371–381. doi: 10.1046/j.1365-2656.1999.00289.x
- Rader, R. B. (1997). A functional classification of the drift: traits that influence invertebrate availability to salmonids. *Canadian Journal of Fisheries and Aquatic Sciences* 54, 1211–1234.
- Riehle, M. D. & Griffith, J. S. (1993). Changes in habitat use and feeding chronology of juvenile rainbow trout (Oncorhynchus mykiss) in fall and the onset of winter in Silver Creek, Idaho. Canadian Journal of Fisheries and Aquatic Sciences 50, 2119–2128.
- Rimmer, D. M., Paim, U. & Saunders, R. L. (1983). Autumnal habitat shift of juvenile Atlantic salmon (*Salmo salar*) in a small river. *Canadian Journal of Fisheries and Aquatic Sciences* 40, 671–680.
- Rimmer, D. M., Saunders, R. L. & Paim, U. (1985). Effects of temperature and season on the position holding performance of juvenile Atlantic salmon (*Salmo salar*). *Canadian Journal of Zoology* 63, 92–96.
- Simpson, A. L., Metcalfe, N. B., Huntingford, F. A. & Thorpe, J. E. (1996). Pronounced seasonal differences in appetite of Atlantic salmon parr, *Salmo salar*: effects of nutritional state and life-history strategy. *Functional Ecology* 10, 760–767.

- Valdimarsson, S. K. & Metcalfe, N. B. (1998). Shelter selection in juvenile Atlantic salmon, or why do salmon seek shelter in winter? *Journal of Fish Biology* 52, 42–49. doi: 10.1006/jfbi.1997.0557
- Valdimarsson, S. K. & Metcalfe, N. B. (1999). Effect of time of day, time of year, and life history strategy on time budgeting in juvenile Atlantic salmon, *Salmo salar. Canadian Journal of Fisheries and Aquatic Sciences* 56, 2397–2403.
- Valdimarsson, S. K., Metcalfe, N. B., Thorpe, J. E. & Huntingford, F. A. (1997). Seasonal changes in sheltering: effect of light and temperature on diel activity in juvenile salmon. *Animal Behaviour* 54, 1405–1412. doi: 10.1006/anbe.1997.0550

Electronic Reference

StatSoft (1997). *STATISTICA for Windows* (Computer program manual). Tulsa, OK: Statsoft Inc. Available at: http://www.statsoft.com